

ADDENDUM TO THE CONTRACT

for the

RAINFOREST RECOVERY CENTER EXTERIOR UPGRADE Contract No. BE21-144

ADDENDUM NO.: ONE

CURRENT DEADLINE FOR BIDS:

March 31, 2021

PREVIOUS ADDENDA: NONE

ISSUED BY: City and Borough of Juneau ENGINEERING DEPARTMENT 155 South Seward Street Juneau, Alaska 99801

DATE ADDENDUM ISSUED:

March 25, 2021

The following items of the contract are modified as herein indicated. All other items remain the same. This addendum has been issued and is posted online. Please refer to the CBJ Engineering Contracts Division webpage at: <u>http://www.juneau.org/engineering-public-works</u>

DRAWINGS:

Item No. 1	SHEET G001 – Cover Sheet, Vicinity Map Delete SHEET G001 and replace with the attached SHEET G001
Item No. 2	SHEET A201 – Floor Plan <i>Delete</i> SHEET A201 and <i>replace with</i> the attached SHEET A201
Item No. 3	SHEET A202 – Roof Plan <i>Delete</i> SHEET A202 and <i>replace with</i> the attached SHEET A202
Item No. 4	SHEET A301 – Exterior Bldg Elevations <i>Delete</i> SHEET A301 and <i>replace with</i> the attached SHEET A301
Item No. 5	SHEET A302 – Exterior Bldg Elevations <i>Delete</i> SHEET A302 and <i>replace with</i> the attached SHEET A302

By: Grea Smith.

Contract Administrator

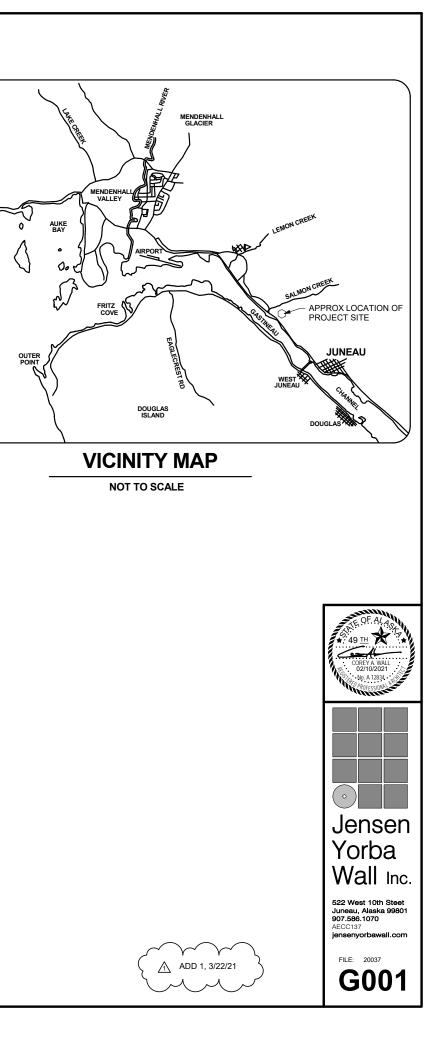
Total number of pages contained within this Addendum: 6

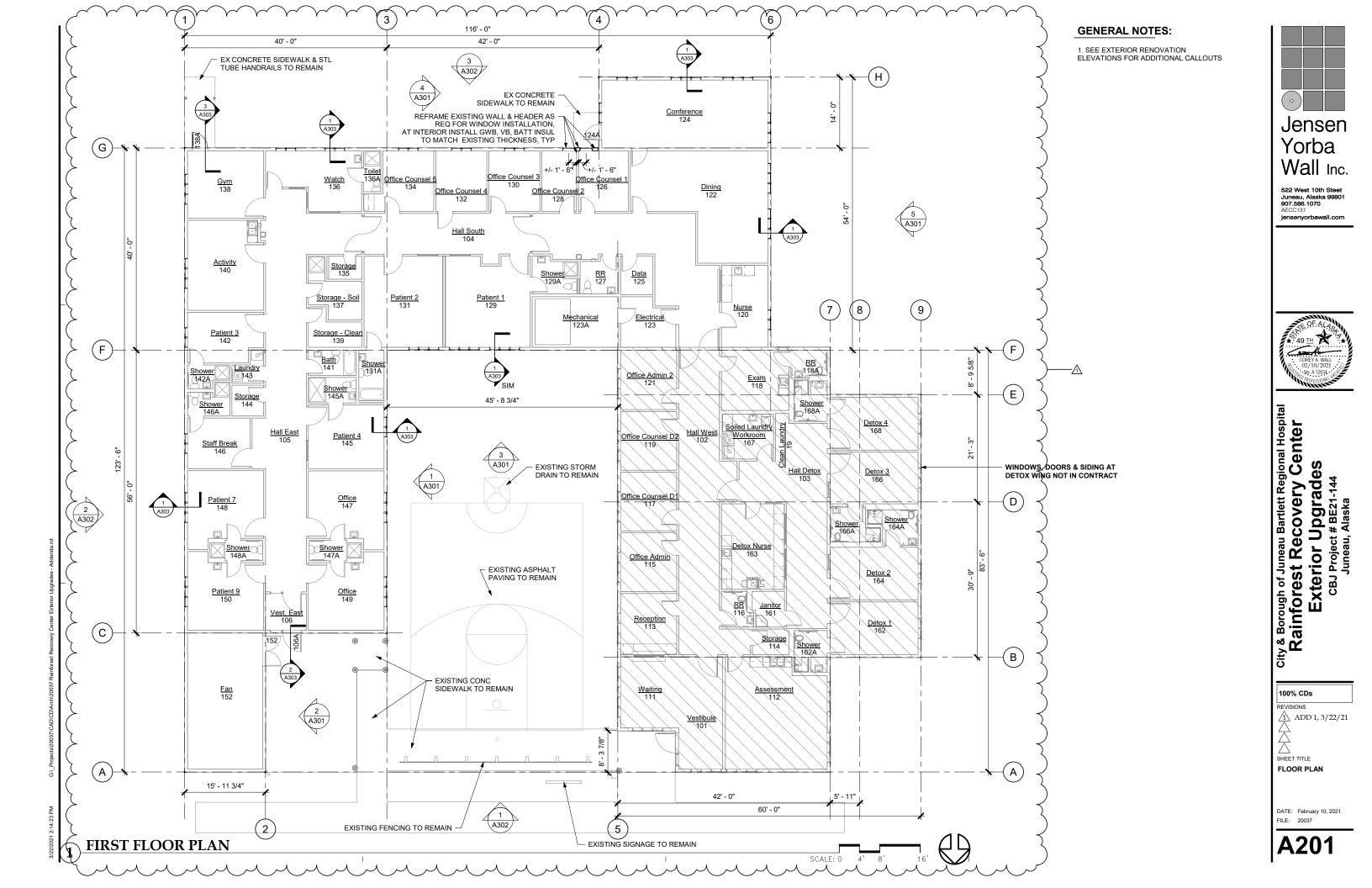
City & Borough of Juneau Bartlett Regional Hospital Rainforest Recovery Center Exterior Upgrades Juneau, Alaska

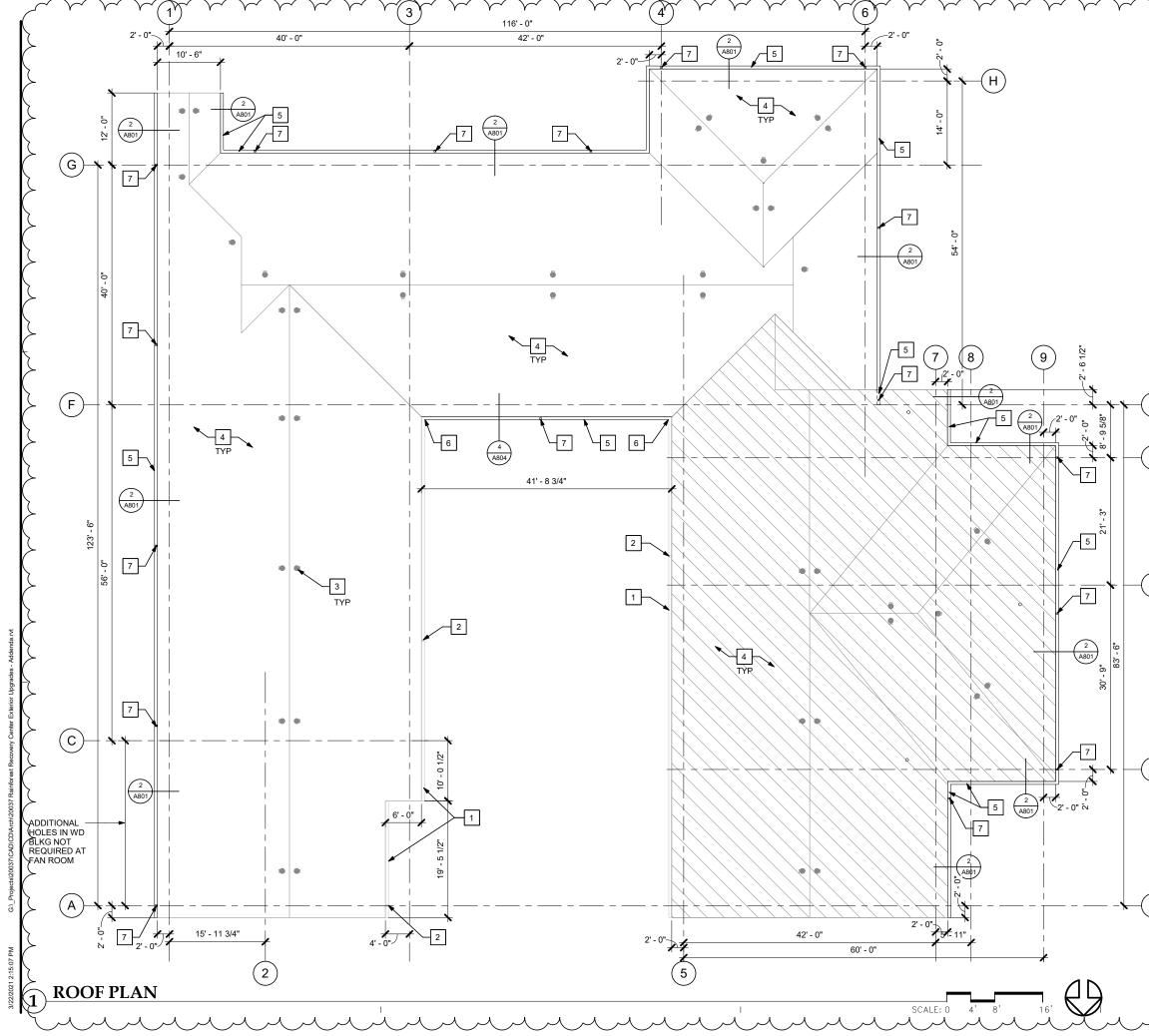
Juneau, Alaska CBJ Project # BE21-144 February 10, 2021

100% CDs


SHEET	NDEX				
Sheet Number	Sheet Name	Sheet Number	Sheet Name		
G001 G002	COVER SHEET, VICINITY MAP SYMBOLS & ABBREVIATIONS, CODE		FLOOR PLAN		
C101 C102	OVERALL SITE PLAN / STAGING ENLARGED SITE PLAN	A301	ROOF PLAN EXTERIOR BLDG ELEVATIONS EXTERIOR BLDG ELEVATIONS		
A101	SCHEDULES		WALL SECTIONS		GENERAL NOTE
AD201 AD202 AD301 AD302 AD303 AD801	DEMO FLOOR PLAN DEMO ROOF PLAN DEMO EXTERIOR BLDG ELEVATIONS DEMO EXTERIOR BLDG ELEVATIONS DEMO WALL SECTIONS DEMO EXTERIOR DETAILS	A802 A803	EXTERIOR DETAILS EXTERIOR DETAILS EXTERIOR DETAILS EXTERIOR DETAILS		PLANS, SECTIONS, OR ELEVATIONS ON THIS SHEET ARE GRAPHIC REPRESENTATIONS OF ORIGINAL CONSTRUCTION DOCUMENTS, AND FROM VARIOUS ADDITIONS, AND ARE ASSUMED TO ACCURATELY REPRESENT AS-BUILT CONDITIONS. SCALES ARE APPROXIMATE, AND EXISTING CONDITIONS SHOULD BE FIELD VERIFIED PRIOR TO BEGINNING ANY WORK.
GENER	AL NOTES				
2. PLUMBING ACCORDANG AND LOCAL 3. WHERE M	TH THE NATIONAL ELECTRICAL CODE AND N NTS. COORDINATE WORK AND SHUTDOWNS S; EXTEND EXISTING MECHANICAL AS REQUI DE WITH THE UNIFORM PLUMBING CODE, DE REQUIREMENTS. COORDINATE WORK AND	FPA AS ADOPTE WITH BUILDING RED TO COMPLE C AND REFEREN SHUTDOWNS WI DEVICES ARE RE	OCCUPANTS. ETE WORK. MECHANICAL TO BE INSTALLED IN ICED NFPA AS ADOPTED BY THE STATE OF ALASKA, TH BUILDING OCCUPANTS. EMOVED STORE FOR RE-INSTALLATION, RE-INSTALL	COMPOSIT SIDING, TYPICAL 5. EXISTING GRADE ELEVATIO	RICAL EXPOSED CONDUIT AND PIPING, ADJUST AS NECESSARY TO FIT NS VARY, SITE VERIFY TYPICAL S AND OTEHR VEGITATION ADJACENT TO THE WORK AS REQUIRED ALIGN FINISHES, TYPICAL
PROJEC	T DESCRIPTION				
CONSISTS O	F TWO MAJOR PORTIONSAN ORIGINAL POF G"). IN GENERAL, THE PROJECT IS TO UPGR	RTION CONSTRU	SIDENTIAL TREATMENT FACILITY ON THE BARTLETT RE(CTED IN 1978 (THE "RAINFOREST RECOVERY CENTER") / WINDOWS, AND OTHER EXTERIOR ITEMS OF THE RAIN ADDED TO THE ROOF WHICH WAS ENTIRELY NEW OR RE	ND A NEW WING CONSTRUCTED FOREST RECOVERY CENTER TO	D IN 2020 (THE) A QUALITY SIMILAR
SCOPE OF W SHOWN; REM REMOVAL AN VINYL SOFFI	NOVE AND REINSTALLING EXTERIOR MECHA	NICAL AND ELEC OOD SIDING WHI ADDITION; INSTA	FOR THE REMOVAL AND REPLACEMENT OF EXTERIOR V TRICAL EQUIPMENT AND EXTENDING AS REQUIRED TO ERE INDICATED; INSTALL COMPOSITE SIDING TO MATCH ALL GUTTERS, DOWNSPOUTS AND UNDERGROUND CIVIL NOILITATE INSTALLATION OF RIDGE VENT; DRILL ADDITIC	FACILITATE COMPOSITE SIDING THE ADJACENT DETOX WING AD STORM DRAIN WHERE SHOWN;•	INSTALLATION; DDITION; INSTALL CUT AND REMOVE
EXISTING DE			FOR THE INSTALLATION OF EXTERIOR GUTTERS, DOWN	SPOUTS AND UNDERGROUND C	IVIL STORM DRAIN
OWNER	OCCUPANCY AND PHASING				
	CUPANCY: ALLOW FOR UNLIMITED OWNER HERE WORK IS OCCURRING.	OCCUPANCY OF	THE PREMISES DURING CONSTRUCTION WITH THE EXC	EPTION OF AREAS OF THE	
INDICATING DISRUPTIOI A. B. C.	WHEN THE INTERIOR OF EACH SPACE WILL N TO THE OWNER'S OPERATIONS, THE FOLL OFFICE COUNSEL ROOMS 126, 128, 130, 132 PATIENT ROOMS 129, 131, 142, 145, 148, AND TIME FOR WHICH PATIENT ROOMS ARE OFF COMPLIANCE WITH THE CONTRACT DOCUM PHASING PLAN SHALL BE SUBMITTED TO TH	. BE IMPACTED E OWING REQUIRE , AND 134: NO M 150: NO MORE -LINE SHALL BE ENTS. IE OWNER FOR F	JGHOUT THE PROJECT. CONTRACTOR SHALL SUBMIT A I SY THE WORK AND THE DURATION OF THE WORK IN EAC EMENTS APPLY TO THE FOLLOWING SPACES: ORE THAN (3) THREE OF THESE SPACES SHALL BE OFF- ITHAN (2) TWO OF THESE SPACES SHALL BE OFF-LINE AT MINIMIZED TO THE EXTENT POSSIBLE AS REQUIRED TO REVIEW AND APPROVAL PRIOR TO COMMENCEMENT OF NCING TO THE NEXT SEQUENTIAL PHASE OF WORK.	H SPACE. TO MINIMIZE INE AT ANY GIVEN TIME. ANY GIVEN TIME. THE COMPLETE THE WORK IN	







KEYNOTES:



2 EX METAL DOWNSPOUT TO REMAIN

1 EX METAL GUTTER TO REMAIN

- 3 EX FALL PROTECTION ANCHORS WHERE OCCURS
- 4 EX. ASPHALT SHINGLE ROOF
- 5 METAL GUTTER, SEE C102 FOR DOWNSPOUTS
- 6 GUTTER TO ALIGN AND CONNECT TO EXISTING, CUT AND COPE TO CONNECT AS REQ

7 DOWNSPOUT, SEE CIVIL COORDINATE WITH WINDOW OPENINGS & EXTERIOR

MOUNTED EQUIPMENT

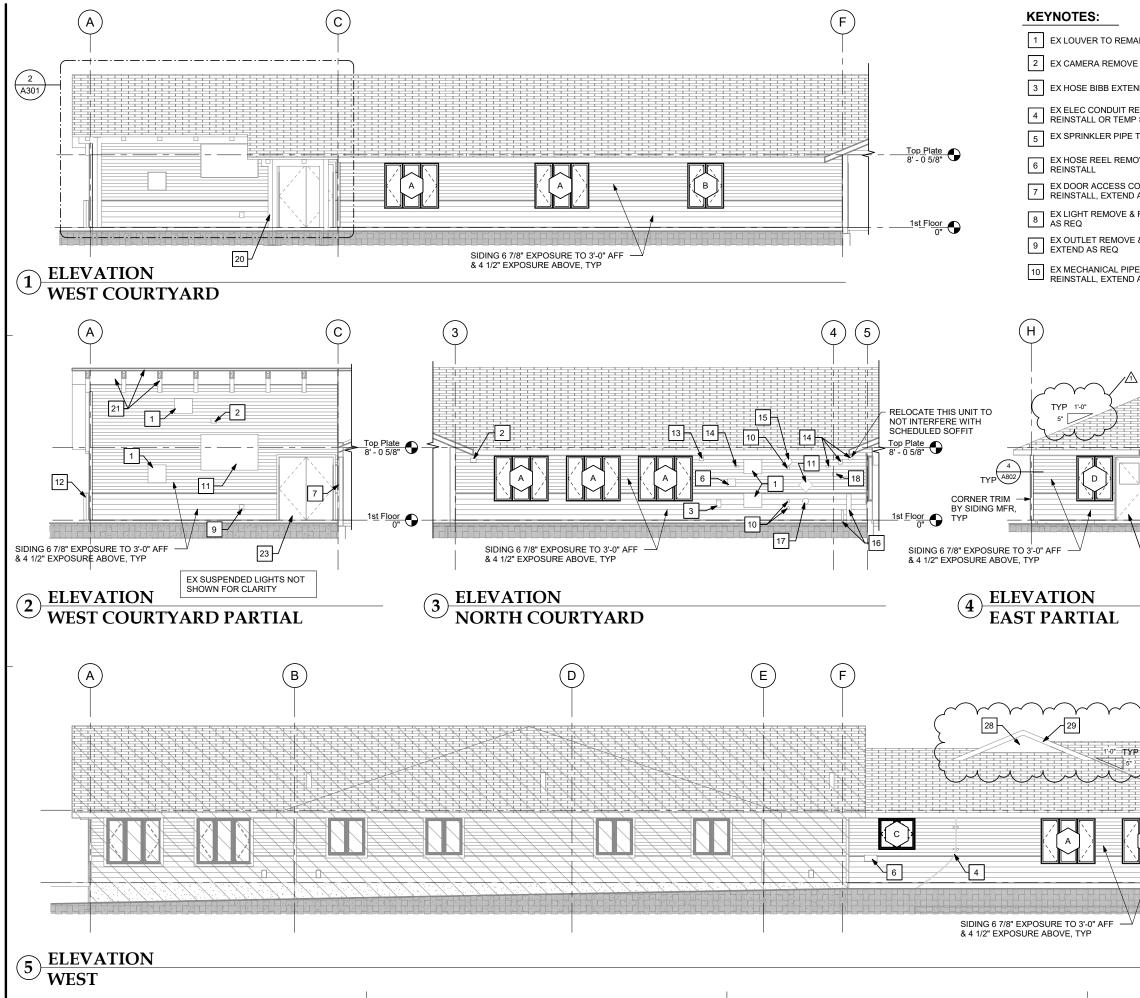




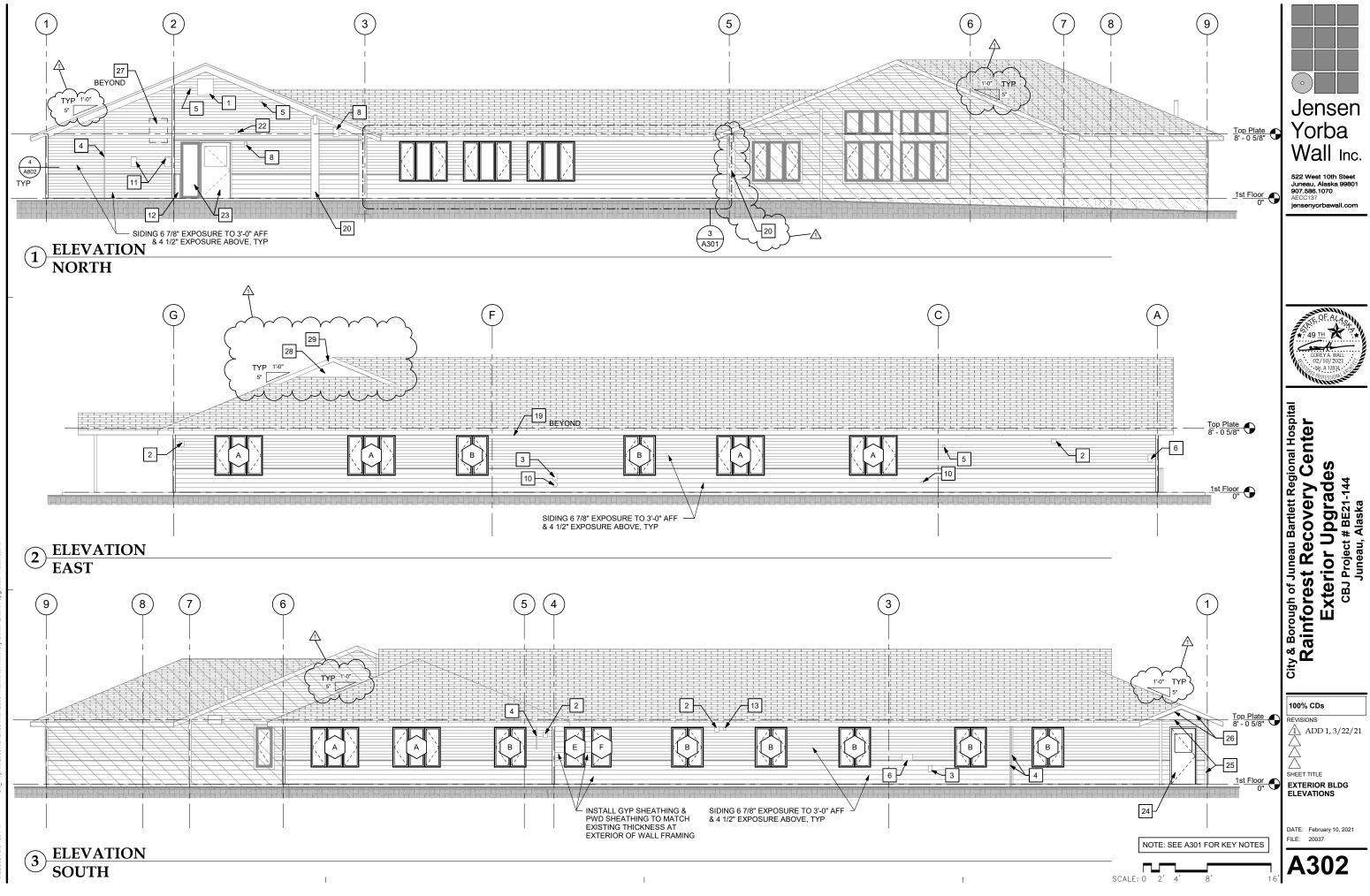




F (E) (D)В (A)



IAIN	11	EX SIGNAGE REMOVE & REINSTALL	
'E & REINSTALL	12	EX BOLLARD TO REMAIN	
END AS REQ, SEE 1/A804	13	EX J-BOX REMOVE & REINSTALL, EXTEND AS REQ	\circ
REMOVE & P SUPPORT AS REQ	14	EX MECH SENSOR REMOVE & REINSTALL, EXTEND AS REQ	Jensen
TO REMAIN	15	EX FA BELL REMOVE & REINSTALL, EXTEND AS REQ	Yorba
IOVE &	16	EX ELEC CONDUIT	Wall Inc.
CONTROL REMOVE & D AS REQ	17	EX FD CONNECTION REMOVE & REINSTALL, EXTEND AS REQ	522 West 10th Steet
& REINSTALL, EXTEND	18	EX PHONE J-BOX REMOVE & REINSTALL, EXTEND AS REQ	Juneau, Alaska 99801 907.586.1070 AECC137 jensenyorbawall.com
E & REINSTALL,	19	EX DRYER VENT REMOVE & REINSTALL, EXTEND AS REC SEP 37A804	
PE, REMOVE &	20	EX CONC COLUMNS, PT TYP (6) - COLOR TO BE SELECTED	
	21	JBY OWNER EXEXPOSED WD DECK & WD BEAMS, PT - COLOR TO BE SELECTED BY OWNER	
G	22	EX KNOX BOX REMOVE AND REINSTALL	
	23	EX HM DOOR & FRAME, PT UON	ANTE OF ALAOT
	24	HM DOOR & FRAME, PT	★ [?] 49 <u>™</u> 7 *
	25	EX WD, PWD SOFFIT & WD COLUMNS, PT COLOR TO BE SELECTED BY OWNER	COREY A WALL 02/10/2021
Top Plate	26	PLACE GABLE RAKE WD BLOCKING AS REQ TO SUPPORT VINYL SOFFIT PANEL	Rofessional Sec
8"-05/8"	27	INFILL EXISTING OPENING WITH BATT INSUL & COVER WITH PWD PLACE WD BLKG AS REQUIRED FOR ATTACHMENT OF PWD, PWD THICKNESS	spital) r
	<u>``</u>	TO MATCH EXISTING T1-11	nte
1st <u>Floor</u> 0" •	28	EX WD SIDING & EXPOSED PWD SHTH, PT COLOR TO MATCH 4-1/2" SAND DUNE COMPOSITE SIDING	gional Hos Cente es
	29	EX WD FACIA TRIM, PT COLOR TO MATCH EX METAL FLASHING	it Reg Pry 1-144
		E: JITTERS NOT SHOWN. SEE A202 FOR ATION.	u Bartlett Regional Hospita BCOVEry Center Upgrades ct # BE21-144 u, Alaska
		OWNSPOUTS NOT SHOWN, SEE C102 FOR NTITY AND APPROXIMATE LOCATIONS.	
	3. SI	EE 2/A804 FOR M&E PENETRATIONS	h of Junea rest Re terior CBJ Projec Juneau
G		H	City & Borough of Junea Rainforest R(Exterior CBJ Proje Junea
			П П С
5			ali Bo
P			2 D
			0
		Ton Plate	100% CDs
	N	Top Plate 8' - 0 5/8"	REVISIONS Λ ADD 1, 3/22/21
	<u>l</u> É J	9 1st Floor	
		0"	EXTERIOR BLDG ELEVATIONS
			DATE: February 10, 2021 FILE: 20037
			A301
	SC	ALE: 0 2'4'8' 16'	I



:23 PM