

City and Borough of Juneau City & Borough Manager's Office 155 South Seward Street Juneau, Alaska 99801

Telephone: 586-5240| Facsimile: 586-5385

DATE: August 8, 2020

TO: CBJ Assembly

FROM: Mila Cosgrove, Incident Commander

RE: City & Borough of Juneau COVID-19 Response – Emergency Operations Center Update

Situational Update - Incident Level 2 - Operational Period 19 (8/6/2020 - 8/20/2020).

<u>Disease Transmission/Contact Tracing:</u>

The state is reporting 78 new statewide resident cases and 8 new statewide non-resident cases. Within these numbers, 3 resident and 3 non-resident cases are attributed to Juneau.

The CBJ EOC numbers differ from the state dashboard due to a more timely reporting. Locally, we are reporting 0 resident and 2 nonresident cases. There are a total of 23 active cases in the community. Detail regarding disease transmission is not available over the weekend.

Testing:

Staff and collection supplies have had episodic interruptions, but test results continue to come in generally in the 3-6 day range. 128 test results were received yesterday which were collected between August 4^{th} and 5th, 2-3 days after collection. 105 tests were from August 5^{th} , and the remaining 23 were from August 4^{th} .

Hospital Response:

BRH reports adequate supply of PPE and no concerns related to workforce availability.

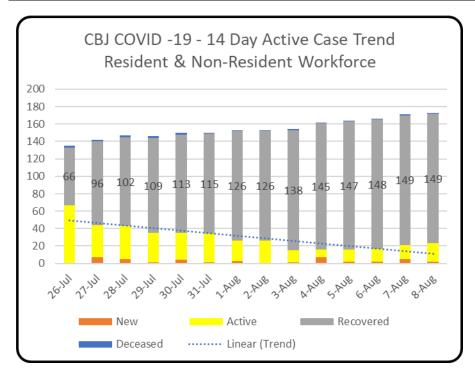
Issues of Note:

No new information to report.

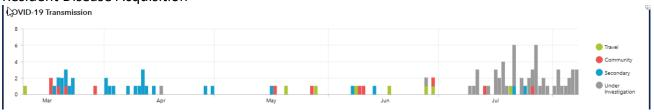
Numbers changed from yesterday are highlighted. Neither DPH nor BRH report numbers over the weekend.

Category	Juneau		Statewide
Total Confirmed resident cases	101	(-)	3,613 (+78)
Recovered/Active resident	85	15	1,077 (+15)
Total Confirmed nonresident cases	72	(+2)	760 (+8)
Recovered/Active nonresident cases	64	6	
DPH PUIs	130		
Cumulative Tests & % of resident population tested	8,196	26%	273,593
	(+128)		(+4,742)
Average # of resident tests per day over the last 14 days	109.93	Up	
Total positive tests over the last 14 days	40	Down	

Average test turnaround time for CBJ testing operations/range	2 days	2-3 days	
Hospitalized COVID + and PUI (current)	1	1	30 (-2)
Resident Fatalities	1		26 (+1)

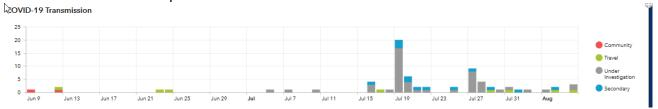


Resident Disease Acquisition

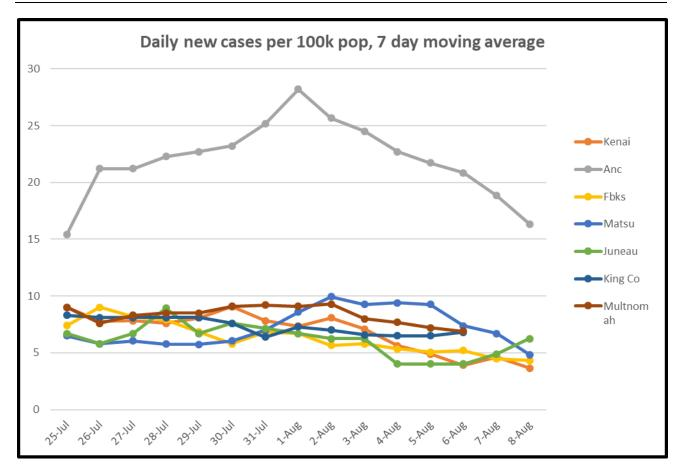


Positive cases are back dated by the Division of Public Health during their contact tracing phase to the day of onset of COVID-19 symptoms. CBJ & DHSS Dashboards can be found at: www.Juneau.org/COVID-19.

Non Resident Disease Acquisition



Positive cases are back dated by the Division of Public Health during their contact tracing phase to the day of onset of COVID-19 symptoms. CBJ & DHSS Dashboards can be found at: www.Juneau.org/COVID-19.



This chart tracks the number of new cases in the past 7 days, controlled for population. Other than Alaskan boroughs, King County (Seattle) and Multnomah County (Portland) are included for context and due to travel frequency.

The source data for Alaska is from the SOA dashboard. Out of state data is from the Harvard Global Health Institute (https://globalepidemics.org/key-metrics-for-covid-suppression/) and is generally lags a day behind most of our other reporting. Policy recommendations at varying levels (<1, <10, <25, 25+) can be found on their website.