

DATE:	July 25, 2020
TO:	CBJ Assembly
FROM:	Mila Cosgrove, Incident Commander
RF·	City & Borough of Juneau COVID-19 Response – Emergency Operations Center Lindate

Situational Update – Incident Level 2 - Operational Period 18 (7/23/2020 – 8/6/2020).

Disease Transmission/Contact Tracing:

The state is reporting 88 new statewide resident cases and 31 new statewide non-resident cases. Within these numbers, 1 resident and no non-resident cases are attributed to Juneau.

NOTE: Test results are beginning to come back from the last round of AGS testing, and DPH is reporting an additional 21 positives today – 3 resident and 18 nonresidents. Those numbers are reflected in the table below, the state dashboard will lag in reporting those numbers. So far, 57 of the 96 test results have come back, the remainder are expected sometime between later tonight and Monday morning. If the positives follow the same pattern, it is possible that there will be another 10 - 15 positive test results from the remaining tests. The EOC is working with AGS to relocate some of their positive employees to allow for appropriate isolation from other housed employees.

Contact tracing continues to be strained statewide.

Testing:

Staff and collection supplies are unconstrained. CBJ testing operations is reporting the significant majority of tests yesterday were from July 21^{st} and 22^{nd} - 3 - 4 days after the tests were taken. We do not have access to turnaround times from private providers.

Hospital Response:

BRH reports adequate supply of PPE and no concerns related to workforce availability.

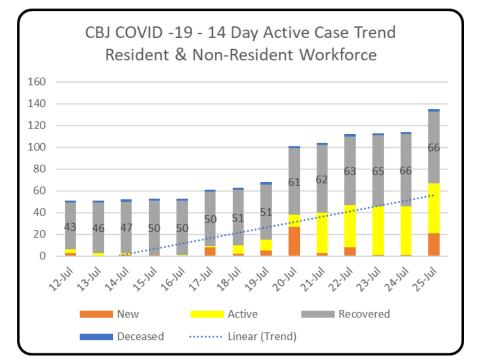
Issues of Note:

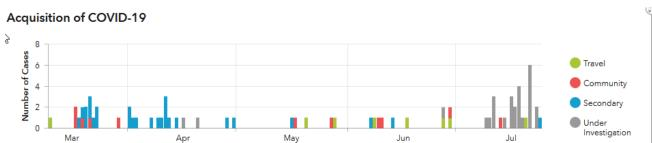
We continue to work with AGS in helping them manage issues associated with their workplace cluster.

Numbers changed from yesterday are highlighted. DPH updated positives associated with the AGS cluster, but did not update other numbers.

Category		eau	Statewide
Total Confirmed resident cases	77	(+3)	2,338 (+88)
Recovered/Active resident	55	20	815 (+215)
Total Confirmed nonresident cases	58	(+18)	530 (+31)
Recovered/Active nonresident cases	11	47	

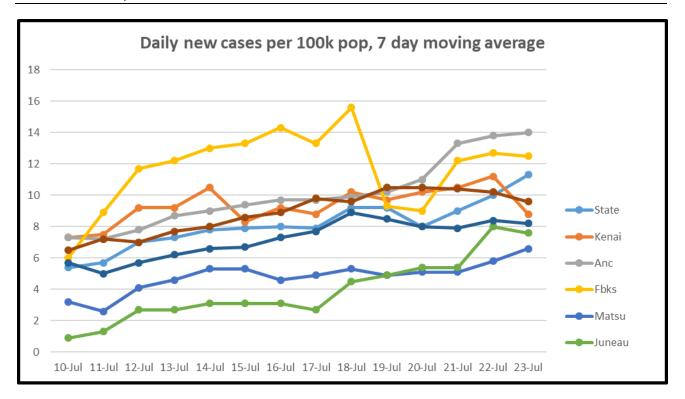
DPH PUIs	49		
Cumulative Tests & % of population tested		21%	205,066 (+4,494)
	(+112)		
Average # of tests per day over the last 14 days	94.00	Up	
Positive tests over the last 14 days (# and % of positive)		4.33%	
Average test turnaround time for CBJ testing operations/range			
Hospitalized COVID + and PUI (current)		(-1)	30 (-7)
Ventilated Patients			
Resident Fatalities			20 (+1)





Positive cases are back dated by the Division of Public Health during their contact tracing phase to the day of onset of COVID-19 symptoms. This graph includes resident cases only. CBJ & DHSS Dashboards which can be found at: <u>www.Juneau.org/COVID-19</u>.

2



This chart tracks the number of new cases in the past 7 days, controlled for population. Other than Alaskan boroughs, King County (Seattle) and Multhomah County (Portland) are included for context and due to travel frequency.

The source data is from the Harvard Global Health Institute (<u>https://globalepidemics.org/key-metrics-for-covid-suppression/</u>) and is generally lags a day behind most of our other reporting. Policy recommendations at varying levels (<1, <10, <25, 25+) can be found on their website.