

City and Borough of Juneau City & Borough Manager's Office 155 South Seward Street Juneau, Alaska 99801

Telephone: 586-5240| Facsimile: 586-5385

DATE: July 23, 2020

TO: CBJ Assembly

FROM: Mila Cosgrove, Incident Commander

RE: City & Borough of Juneau COVID-19 Response – Emergency Operations Center Update

Situational Update – Incident Level 2 - Operational Period 18 (7/23/2020 – 8/6/2020).

<u>Disease Transmission/Contact Tracing:</u>

The state is reporting 65 new statewide resident cases and 5 new statewide non-resident cases. Within these numbers, no new resident and 1 non-resident are attributed to Juneau. The EOC numbers in the table below don't match the state reported numbers today – the EOC has access to more timely data and our numbers continue to reflect that information.

Contact tracing continues to be strained statewide. DPH reported that they are following 26 individuals locally, not including the AGS positive employees.

Testing:

Staff and collection supplies are unconstrained. A total of 95 people employed by AGS were tested yesterday. CBJ Testing operations is reporting the majority of tests yesterday were from July 19th, with the spread being as little as 2 days and as much as 5 days. We do not have access to turnaround times from private providers.

Hospital Response:

BRH reports adequate supply of PPE and no concerns related to workforce availability. They have 2 COVID positive patients currently in the hospital.

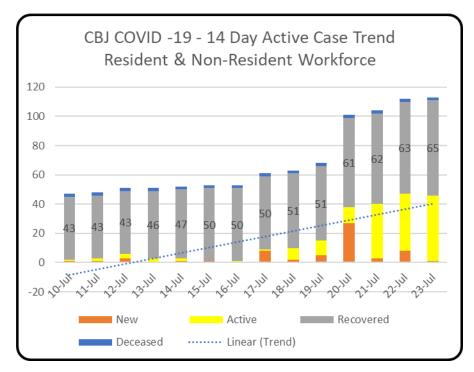
Issues of Note:

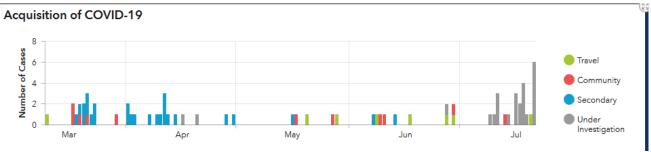
We continue to get general questions about masking and are working through related issues as they arise. A new operational period began today.

Numbers changed from yesterday are highlighted. The DPH PUI # is not updated. They are still working to get a handle on the total number of people they are following. We will report the updated number as soon as it is available.

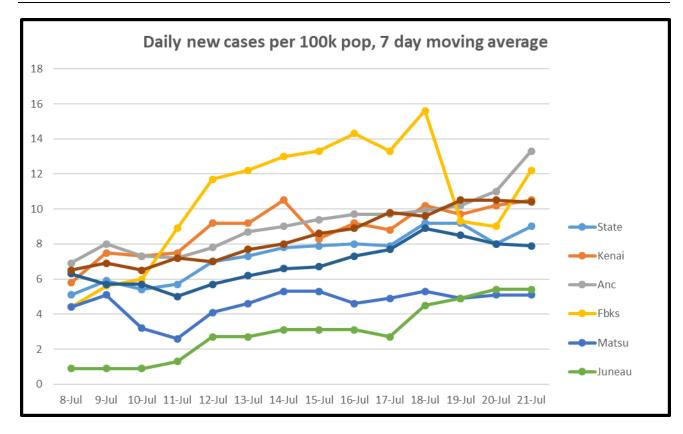
| Category | Juneau | | Statewide |
|------------------------------------|--------|----|-------------|
| Total Confirmed resident cases | 73 | | 2,192 (+65) |
| Recovered/Active resident | 54 | 17 | 798 (+45) |
| Total Confirmed nonresident cases | 40 | +1 | 492 (+5) |
| Recovered/Active nonresident cases | 11 | 29 | |

| DPH PUIs | 26 | Down | |
|---|--------|----------|------------------|
| Cumulative Tests & % of population tested | 6,399 | 20% | 189,509 (+4,176) |
| Average # of tests per day over the last 14 days | 81.14 | Down | |
| Positive tests over the last 14 days (# and % of positive) | 58 | 5.11% | |
| Average test turnaround time for CBJ testing operations/range | 3 days | 2-5 days | |
| Hospitalized COVID + and PUI (current) | 2 | | 36 (+2) |
| Ventilated Patients | 0 | | |
| Resident Fatalities | 2 | | 19 (-) |





Positive cases are back dated by the Division of Public Health during their contact tracing phase to the day of onset of COVID-19 symptoms. This graph includes resident cases only. CBJ & DHSS Dashboards which can be found at: www.Juneau.org/COVID-19.



This chart tracks the number of new cases in the past 7 days, controlled for population. Other than Alaskan boroughs, King County (Seattle) and Multnomah County (Portland) are included for context and due to travel frequency.

The source data is from the Harvard Global Health Institute (https://globalepidemics.org/key-metrics-for-covid-suppression/) and is generally lags a day behind most of our other reporting. Policy recommendations at varying levels (<1, <10, <25, 25+) can be found on their website.