

DATE:	July 13, 2020
TO:	CBJ Assembly
FROM:	Robert Barr, Planning Section Chief
RE:	City & Borough of Juneau COVID-19 Response – Emergency Operations Center Update

Situational Update – Incident Level 2 - Operational Period 17 (7/9/2020 – 7/23/2020).

Disease Transmission/Contact Tracing:

There are no new resident cases reported in Juneau today and 60 new cases statewide. There are additionally 11 new statewide non-resident cases, none in Juneau. There may be a small anomaly in our total and/or active case count (+/- one or two cases). Public health is digging into the details and we should have those by tomorrow.

Contact tracing continues to be strained statewide. More information on contact tracing here: <u>https://www.uaa.alaska.edu/academics/college-of-health/departments/ACRHHW/</u>

Testing:

Staff and collection supplies are unconstrained. Recent test turnaround times have been between 3 and 7 days.

Hospital Response:

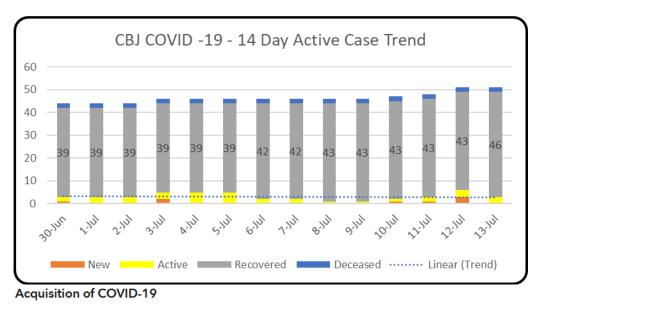
BRH reports adequate supply of PPE and no concerns related to workforce availability.

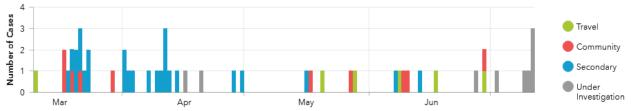
Issues of Note:

The EOC focus for today was on public communication, local testing, and continuing to plan for the COVID-19 Hotline transition.

Numbers changed from yesterday are highlighted.

Category	June	eau	Statewide	
Total Confirmed resident cases	51		1,539 (60+)	
Recovered/Active resident	46	3	620 (5+)	
Cumulative Tests & % of population tested	5,431	17%	146,590 (1,115+)	
Average # of tests per day over the last 14 days	102.79	Up		
Positive tests over the last 14 days (# and % of positive)	7	0.49%		
DPH PUIs	60	Up		
Nonresident (Total positive/recovered or no longer in Juneau)	6	6	306 (11+)	
Hospitalized COVID + (current)	0		22 (5-)	
Ventilated Patients	0			
Fatalities	2		17	





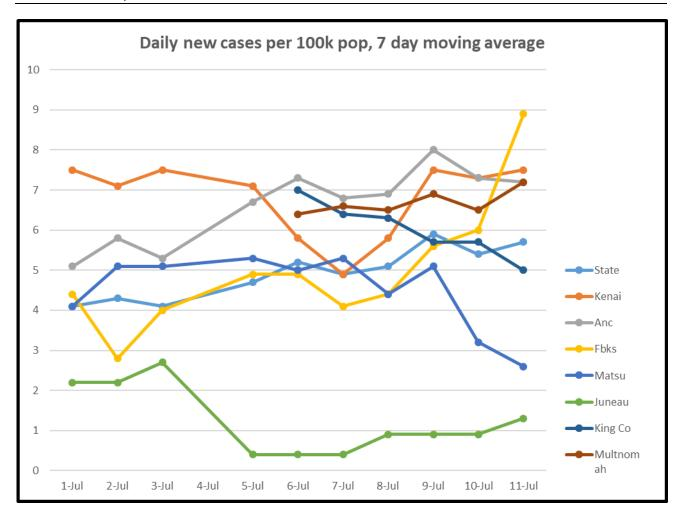
Positive cases are back dated by the Division of Public Health during their contact tracing phase to the day of onset of COVID-19 symptoms. CBJ & DHSS Dashboards which can be found at: <u>www.Juneau.org/COVID-19</u>

CBJ Operational Overview - July 5 - July 11								
	Sun.	Mon.	Tue.	Wed.	Thur.	Fri.	Sat.	Total
	5-Jul	6-Jul	7-Jul	8-Jul	9-Jul	10-Jul	11-Jul	
Airport								
In state	142	166	202	184	167	172	174	1207
Out of state	181	153	141	154	245	178	185	1237
Tot	al 323	319	343	338	412	350	359	2444
% of out of state	56%	48%	41%	46%	59%	51%	52%	
JIA COVID Tested	99	130	126	148	106	122	103	834
COVID Re-Tested	28	73	39	75	39	49	29	332
Vouchers Issued	51	28	44	52	53	55	53	336
	-	-		_	-			
Vessels								
AMHS	59	37	25	38	39	54	57	309

Monday Focus – Operations

July 13, 2020 Assembly EOC Update CBJ COVID-19 Response

CBJ Harbors	0	0	0	0	0	0	0	0
	•	0		0	0	0	0	0
Mobile Screening								
Calls	39	162	118	113	116	105	49	702
Screens	16	51	36	49	35	38	17	242
Appointments	16	51	36	48	35	38	14	238
Phonewelfare ck	2	4	3	2	2	0	2	15
In home welfare ck	1	0	0	0	0	1	0	2
Respite Transport	0	0	0	0	0	0	0	0
Medical tests (AM)	22	15	22	1	1	15	32	108
Symptomatic (PM)	14	17	15	11	7	6	10	80
In home tests	0	1	0	0	0	0	1	2
Special testing	99	130	126	148	106	122	103	834
Total tests	135	163	163	160	114	143	146	1024
Total tests to date	4434	4597	4760	4920	5034	5177	5323	
Quarantine & Isolation								
Centennial Hall	0	0	0	0	0	0	0	
Other	0	0	0	0	0	0	0	
Total	0	0	0	0	0	0	0	



This graph tracks the number of new cases in the past 7 days, controlled for population. Other than Alaskan boroughs, King County (Seattle) and Multnomah County (Portland) are included for context and due to travel frequency.

The source data is from the Harvard Global Health Institute (<u>https://globalepidemics.org/key-metrics-for-covid-suppression/</u>) and is generally updated every other day. Policy recommendations at varying levels (<1, <10, <25, 25+) can be found on their website.

Travel information:

This will also be included in our usual Tuesday Travel focus tomorrow. It is being included today as it was ready a day early and was shared with media during a routine interview.

