

DATE:	July 11, 2020
TO:	CBJ Assembly
FROM:	Robert Barr, Planning Section Chief
RE:	City & Borough of Juneau COVID-19 Response – Emergency Operations Center Update

# Situational Update – Incident Level 2 - Operational Period 17 (7/9/2020 – 7/23/2020).

## Disease Transmission/Contact Tracing:

There is one new resident case reported in Juneau today and 63 new cases statewide. There are additionally 15 new statewide non-resident cases, none in Juneau. One of the non-resident cases is a reclassification from a case originally reported on 7/6.

Contact tracing continues to be strained statewide. More information on contact tracing here: <a href="https://www.uaa.alaska.edu/academics/college-of-health/departments/ACRHHW/">https://www.uaa.alaska.edu/academics/college-of-health/departments/ACRHHW/</a>

## Testing:

Staff and collection supplies are unconstrained. Recent test turnaround times have been between 3 and 7 days.

## Hospital Response:

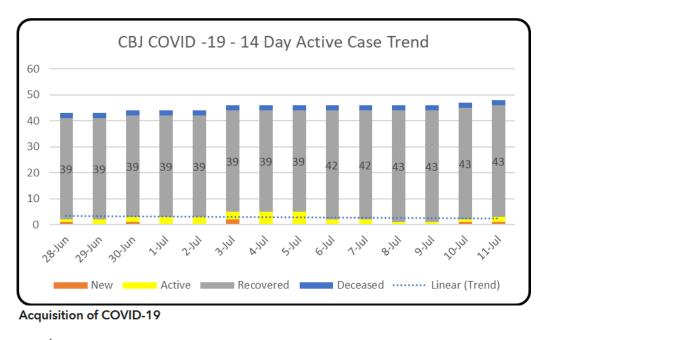
BRH reports adequate supply of PPE and no concerns related to workforce availability.

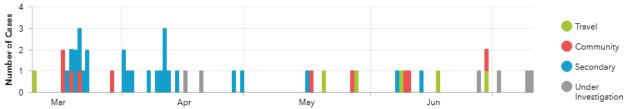
### Issues of Note:

There have been some concerns raised recently about releasing information about the locations, employers, or circumstances of specific recent cases. With a few exceptions, it is generally not our practice to release detailed information about specific cases unless the public health benefit outweighs the privacy concerns.

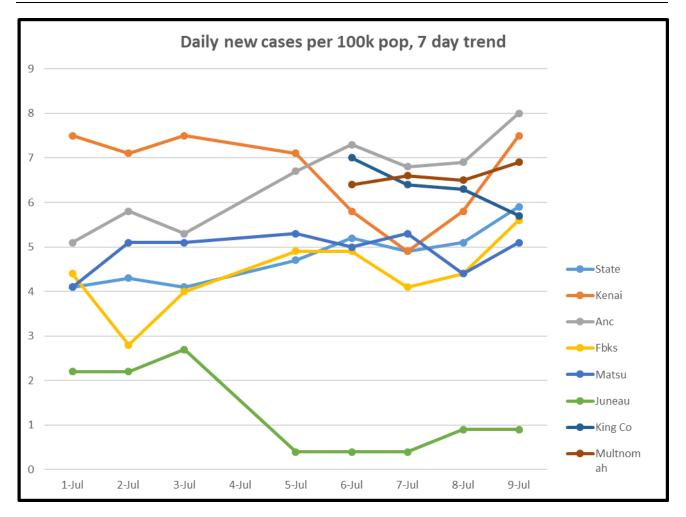
Numbers changed from yesterday are highlighted. The DPH PUI number is not updated over the weekend.

Category		eau	Statewide
Total Confirmed resident cases			1,385 (63+)
Recovered/Active resident		3	598 (10+)
Cumulative Tests & % of population tested		17%	143,376 (1,445+)
Average # of tests per day over the last 14 days		Down	
Positive tests over the last 14 days (# and % of positive)		0.35%	
DPH PUIs		Up	
Nonresident (Total positive/recovered or no longer in Juneau)		5	273 (14+)
Hospitalized COVID + (current)			31 (1+)
Ventilated Patients			
Fatalities			17





Positive cases are back dated by the Division of Public Health during their contact tracing phase to the day of onset of COVID-19 symptoms. CBJ & DHSS Dashboards which can be found at: <u>www.Juneau.org/COVID-19</u>



This chart tracks the number of new cases in the past 7 days, controlled for population. Other than Alaskan boroughs, King County (Seattle) and Multnomah County (Portland) are included for context and due to travel frequency.

The source data is from the Harvard Global Health Institute (<u>https://globalepidemics.org/key-metrics-for-covid-suppression/</u>) and is generally updated every other day. Policy recommendations at varying levels (<1, <10, <25, 25+) can be found on their website.