

City and Borough of Juneau City & Borough Manager's Office 155 South Seward Street Juneau, Alaska 99801

Telephone: 586-5240| Facsimile: 586-5385

DATE: June 23, 2021

TO: CBJ Assembly

FROM: Mila Cosgrove, Incident Commander

RE: Situational Update –Level 1 Minimal- Operational Period 33 (05/20/21 – 06/30/21)

Overall Community Risk	Disease Situation	Hospital Capacity	Public Health Capacity	
Level 1b - Minimal	The community continues to experience consistent positive case activity and community spread is present. Variants are present. Vaccine is available.		Contact tracing is stable.	The Complete CBJ COVID-19 Dashboard can be found here or by going to Juneau.org/ COVID-19

Situation Assessment: The 14 and 7 day case rates are at the low alert level. The community continues to see COVID spread in the community with a higher proportion of cases occurring in youth under the age of 19. Three variants of concern have been identified in Juneau - (Alpha/B.1.1.7, Beta/B.1.351, and Gamma/P1). Case rates statewide are declining.

Issues of Note:

We had a joint EOC meeting today:

BRH: reports they are largely back to business as usual. They've had 2 COVID positive patients over the last several weeks both of whom were discharged fully recovered. Hospital census is high with normal type of operational issues.

JSD: The district has almost completed the first round of summer school. They have had no COVID related program impacts over the session. Regular session begins on August 16th. Youth who wish to be fully vaccinated by the beginning of school must receive their first dose of vaccine by July 12th.

Vaccine availability for youth under the age of 12 is under discussion for the September/October time frame.

13 individuals received a vaccine dose at the Monday afternoon/evening clinic at the valley movie theatre. Juneau Public Health clinics have been averaging around 50 doses per week. The Chamber of Commerce has increased their incentive program to allow for 2, \$20 gift cards for a first dose and 1 \$20 gift card for a second dose. Anyone receiving a dose from June 3 – June 29 will also be entered into a drawing for one of 5, \$1000 cash prizes.

June & July Clinics:

June 24: 9 am – 4 pm, Juneau Public Health Center, 3412 Glacier Hwy

June 25: 2 pm – 6 pm, Forbidden Peak Brewery, 11798 Glacier Hwy

July 1 & 8, 15, 22 & 29: 9 am – 4 pm, Juneau Public Health Center, 3412 Glacier Hwy

July 12: 3:30 – 6:30, Gross Alaska Theatre, Valley location, Cinema Drive

July 15, 22 & 29: 9 am – 4 pm, Juneau Public Health Center, 3412 Glacier Hwy

Daily Numbers Report: We are reporting 1 new case today (Monday 1:00 pm – Wednesday 1:00 pm).

COVID-19 In Juneau						
	Active	Recovered	Deceased	Cumulative		
Resident	3	1,369	5	1,377		
Nonresident	0	167	0	167		
Total	3	1,536	5	1,546		

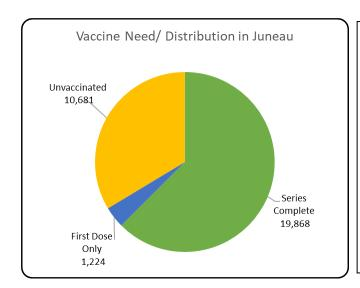
Note: CBJ EOC data may differ from the data reported on the State of Alaska dashboard.

<u>Disease Transmission/Contact Tracing:</u>

We are reporting 1 new resident case and no new nonresident cases. The reported case is under investigation.

That State is reporting 74 new cases within the past 3 days bringing the statewide total to 71,037 cases.

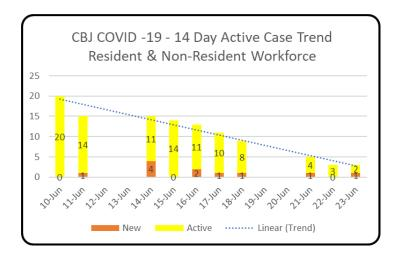
58 COVID tests were processed through BRH since the last EOC report, all with less than 24 hour turnaround

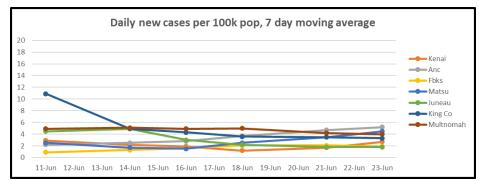


Total: **66.4%** of the of the total population of Juneau has received at least 1 dose of vaccine and **62.5%** have completed their vaccine series.

12+: **77.4**% of the age eligible Juneau population has received at least 1 dose of vaccine. **72.9**% have completed their vaccine series.

65+: **90%** of this age group has at least one dose of vaccine. **88%** have completed the vaccine series. (State updated dashboard)





This chart tracks the number of new cases in the past 7 days, controlled for population. King County (Seattle) and Multnomah County (Portland) are included for context and due to travel frequency. The source data for Alaska is from the SOA dashboard. Out of state data is from the Harvard Global Health Institute (https://globalepidemics.org/keymetrics-for-covid-suppression/) and generally lags a day behind most of our other reporting. Policy

recommendations at varying levels (<1, <10, <25, 25+) can be found on their website